#### DATA POWER TECHNOLOGY LIMITED

### **Product Specifications**

File No: E-SPE-0901-01

Ver: 01 Page: 1/10

Date: 2018-06-15

# Product Specifications

Type: Polymer Li-ion Rechargeable Battery

Model: <u>DTP502535-2S</u>

Specification: 7.4V/400mAh

Prepared By/Date	Checked By/Date	Approved By/Date
Echo Wang 2018/06/15	Boby Zuo	Boby Zuo

l	
l	
l	
ı	
ı	
l	
l	
l	
l	
l	
l	
l	
l	
l	
l	
l	
l	
l	
l	
ı	
ı	
ı	

Sign/Date:

Tel: +86-755 23460581 Fax: +86-755 23460503

Customer confirmation:



**Product Specifications** 

File.No: E-SPE-0901-01

Ver: 01 Page: 2/10

Date: 2018-06-15

# Revise the history

Revision Num	Date	Revise the items	
1.0	2018-06-15	First Publish	

#### DATA POWER TECHNOLOGY LIMITED

File.No: E-SPE-0901-01

Ver: 01 Page: 3/10

Date: 2018-06-15

# **Product Specifications**

tents Scope	2
•	ect Type and Product Model
2.1	Type
2.1	Model
	Product Characteristics
3.1	Rated Capacity
3.2	Minimum Capacity
3.3	Nominal Voltage
3.4	Charge Limited Voltage
3.5	Discharge Cut-off Voltage
3.6	End-of-charge Current
3.7	Standard Charge
3.8	Standard Discharge
3.9	Maximum Continuous Charge Current
3.10	Maximum Continuous Discharge Current
3.11	Operating And Storage Temperature Range
3.12	Operating And Storage Humidity Range
3.13	Weight
Exter	nal Dimension
	de Appearance
Basic	Electrical Characteristics
6.1	Open Circuit Voltage
6.2	Internal Impedance
6.3	Rated Capacity (0.2C <sub>5</sub> A)
6.4	1C <sub>5</sub> A Capacity
6.5	Temperature Characteristics.
6.6	Storage Characteristics
6.7	Cycle Life (20°C)
	y Characteristics
7.1	Overcharge Characteristics
7.2	Over-discharge Characteristics
7.3	Short-circuit Characteristics.
7.3 7.4	Hot Oven Characteristics.
7.5	Heavy Collision
	bility Characteristics
8.1	Static Humidity and Temperature Characteristics
8.2	Vibration Characteristics
8.3	Bump Characteristics
8.4	Free Drop Characteristics
	nbling Request
9.1	List of Parameter
9.2	Parts list
9.3	Application Circuit
9.4	Maps
9.5	External Dimension Drawing
	antee Period of Quality
Matt	ers needing attention
State	ment

#### DATA POWER TECHNOLOGY LIMITED

File.No: E-SPE-0901-01

Ver: 01 Page: 4/10

Date: 2018-06-15

## **Product Specifications**

#### 1. Scope

This specification shall be applied to the batteries from Data Power Technology Limited.

#### 2. Product Type and Product Model

**2.1 Type:** Polymer Li-ion Recharged Battery

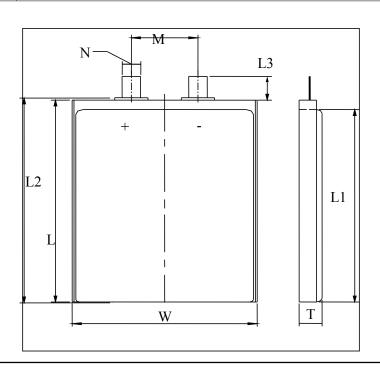
**2.2 Model:** DTP502535-2S

#### 3. Product Basic Characteristics

No	Item	Characteristics
3.1	Rated Capacity	400mAh
3.2	Minimum Capacity	400mAh
3.3	Nominal Voltage	7.40V
3.4	Charge Limited Voltage	8.40V
3.5	Discharge Cut-off Voltage	5.50V
3.6	End-of-charge Current	0.01C
3.7	Standard Charge	Charge with 0.2C(80mA) up to Limited Voltage, Charge with limited
3.7	Standard Charge	Voltage up to end-of-charge current.
3.8	Standard Discharge	Using 0.2C(80mA) constant current discharge to the Discharge Cut-off
3.0	Standard Discharge	Voltage.
3.9	Maximum Continuous Charge Current	1.0C (400mA)
3.10	Maximum Continuous Discharge Current	2.0C (800mA)
	Operating Temperature Range	Charge $0 \sim 45^{\circ}$ C
3.11	Operating reinperature Range	Discharge -20 ~ 60 °C
	Storage Temperature Range	-20 ~ 60°C
3.12	Operating And Storage Humidity Range	65±20% RH
3.13	Weight	Less than 20 g

#### 4. Cell Dimension

Item	Dimension (mm)	
Т	Max 5.0	
W	Max 25.0	
L	Max 35.0	
L1	Max 31.5	
L2	Max 35.5	
L3	6.0±1.0	
М	12.0±2.0	
N	2.0±0.1	





File.No: E-SPE-0901-01

Ver: 01 Page: 5/10

Date: 2018-06-15

### **Product Specifications**

#### 5.Appearance

It shall be free from any defects such as remarkable scratches, breaks, cracks, discoloration, leakage, or deformation

#### **6. Basic Electrical Characteristics**

No.	Items	Criteria	Test Method
6.1	Open Circuit Voltage	3.75V~3.95V	Measure with voltmeter.
6.2	Cell Impedance	≤150mΩ	Measure cells using an alternate current impedance meter at 1kHz.
6.3	Rated Capacity (0.2C <sub>5</sub> A)	≥400mAh	Discharged after the standard charged cells rest 10min at 23±2°C, Test can be discontinued when more than Rated capacity. Three cycles are permitted
6.4	1C <sub>5</sub> A.discharge capacity	≥400×90%	Discharged after the standard charged cells rest 10min at $23\pm2^{\circ}$ C , Test can be discontinued when more than 90%*rated capacity. Three cycles are permitted.
6.5	Temperature Characteristics	1. Appearance: No deformation、ruptures nor leakage。 2. Discharge Capacity: 55°C:≥85%×initial capacity; -10°C:≥70%×initial capacity	Measured the 0.2C5A capacity at $23\pm2^{\circ}$ C as the initial capacity. Stored the rechargeable batteries for 16-20hrs at $-10\pm2^{\circ}$ C; 2h for $55\pm2^{\circ}$ C, and then 0.2C5A discharged at this temperature, Checked the batteries' appearance after rest for 2 hrs at room temperature.
6.6	Storage Characteristics	Retention Capacity: ≥85% ×initial capacity	Measured the $0.2C_5A$ capacity at $(20\pm5)^{\circ}C$ as the initial capacity. Stored the recharged cells for 28 days at $20\pm5^{\circ}C$ and then rest for 2 hrs at room temperature, $0.2C_5A$ discharged after checked the cells' appearance.
6.7	Cycle Life (20°C)	Capacity≥initial capacity× 80%	0.5C discharged after 0.5C <sub>5</sub> A full charges at 20± 5°C.Carry out 300 cycles

Remark 1 Standard charge: 0.2C<sub>5</sub>A charge up to charge limited voltage at (20±5)°C. Charge with limited voltage up to end of current. It is the same to the next content

#### 7. Safety Characteristics

N	0.	Items	Criteria	Test Method
7	1	_	Appearance: No rupture, fire,	When the battery is fully charged, go on loading for 8h with a twice rating voltage, 2.0C <b>5</b> A out put current, it starts the over charge protection function.



File.No: E-SPE-0901-01

Ver: 01 Page: 6/10

Date: 2018-06-15

### **Product Specifications**

	Over-discharge	Appearance: No rupture,	The battery is discharged at 0.2C5A in the constant current till it
7.2	_	fire, smoke, nor leakage.	reaches over discharge protection voltage at (20±5) °C, connected
	Characteristics	ine, smoke, nor reakage.	with a $30\Omega$ lead and discharged for 24h
			As the battery has completed charging, short circuit the positive
	Short-circuit	OCV ≥3.6V;	and negative contacts with 0.1Ω resistor for 1h for appearance
7.3	Characteristics	Appearance: No rupture,	check, then disconnect the resistor between the contacts, the
	Characteristics	fire, smoke, nor leakage.	battery shall be charged at 1.0C5A mA in the constant current for
			5S
			The battery is to be heated in a gravity convection
	Hot Oven	Appearance:.No	or circulating air oven after standard charged at
7.4	Characteristics explode.No		$23\pm2$ °C ,The temperature of the oven is to be raised at a rate of $5\pm2$ °C
		explode.ivo inc.	/min. The oven is to remain for 30 minutes at
			130±2°C before the test is discontinued.
7.5	Heavy	Appearance:.No	Putting the battery on the platform, using 10KG heavy hammer free
1.3	Collision	explode.No fire.	drop from 1M height onto the fixed battery.

# Remark 2 All safety characteristics are carried out by specialized personnel familiar with Li-ion knowledge or under instruction of our technical personnel after detailed consultation.

#### 8. Reliability Characteristics

No.	Items	Criteria	Test Method
8.1	Static Humidity and Temperature Characteristics	Retention Capacity:  ≥60%× initial capacity  Appearance: No leakage, damage,smoke,ruputer.	Measured the 1C5A capacity at $23\pm2$ °C as the initial capacity. Stored the rechargeable batteries for 2 days at $40\pm2$ °C and 90%-95%RH, then rest for 2 hrs at room temperature. 0.2C5A discharged after checked the batteries appearance. Measured recoverable 1C5A discharge capacity with 3 cycles
8.2	Vibration Characteristics	OCV ≥3.6V; Appearance: No fire, leakage, explode, rupture	After fully charging, fixing the battery onto the vibration platform. with amplitude 0.38mm circularly scanning vibrating in the frequency of 10HZ-55HZ from three directions X \ Y \ Z for 30min respectively in its scanning frequency velocity 10CT/min.



File.No: E-SPE-0901-01

Ver: 01 Page: 7/10

Date: 2018-06-15

Drad	11104	Cnooi	finat	iona
Prou	uct	Speci	Heat	10115

			After vibration testing, use a clip or directly fix the
			battery on to the platform in the direction of X 、Y 、Z
	Duman	OCV ≥3.6V;	vertical complementary axis, then adjust its
8.3	Bump Characteristics	Appearance: No fire, leakage,	acceleration and pulse duration as below to have a
	Characteristics	explode, rupture	bump test. Pulse peak acceleration 100m/s2. Bumps
			per minute 40-80.Pulse duration 16ms. Bump times
			1000±10.
			After bump testing, the battery shall be immediately
		Retention Capacity:	dropped from the height of 1000mm (minimum height)
8.4	Free Drop	≥85% ×nominal capacity.	onto a 18mm~20mm hard board on the cement floor.
0.4	Characteristics	Appearance: No fire, leakage,	Free drop one time respectively from X、Y、Z positive
		explode, rupture	and negative axis(six directions). After that, the battery
			is discharged at 1C <b>5</b> A to its final voltage.
Λ .	1.11 D		

#### 9. Assembling Request

#### 9.1 List of Parameter

Item	Symbol	Content	Criterion	
	$V_{\text{DET1}}$	Over charge detection voltage	$4.280V \pm 0.025V$	
Over charge Protection	$tV_{\text{DET1}} \\$	Over charge detection delay time	1200 ms	
	V <sub>REL1</sub> Over charge release voltage		$4.180 \pm 0.025$ V	
Over discharge protection	$V_{\text{DET2}}$	Over discharge detection voltage	$2.8V \pm 0.050V$	
	$tV_{\mathrm{DET2}}$	Over discharge detection delay time	144ms	
	$V_{REL2}$	Over discharge release voltage	$2.8V \pm 0.050V$	
	V <sub>DET3</sub>	Over current detection voltage	$0.080 \pm 0.015$ V	
Over current protection	$I_{DP}$	Over current detection current	3∼5A	
	tV <sub>DET3</sub>	Detection delay time	9ms	
		Release condition	Cut load	
		Detection condition	Exterior short circuit	
Short protection	$T_{SHORT}$	Detection delay time	≤320us	
		Release condition	Cut short circuit	
Interior resistance $R_{DS}$ Main loop electrify resistance		$V_{c}=3.6V; R_{DS}\leqslant65m\Omega$		

#### 9.2 Parts list

NO.	Location	Part name	Specification	Pack type	Q'ty	Maker/Remark
1	U1	Battery protection IC	DW01+	S0T-23-6	1	Fortune
2	U2	Silicon MOSFET	8205A	TSSOP-8	1	MT
3	R1 R2	Resistance	$470 \Omega \pm 5\%$	0603	2	YAGEO
4	R3	Resistance	$2$ K $\Omega \pm 5$ %	0603	1	YAGEO
5	C1	Capacitance	0.1 µ F	0603	1	TDK
6	PCB	Print circuit board		TS-3810-A0	1	



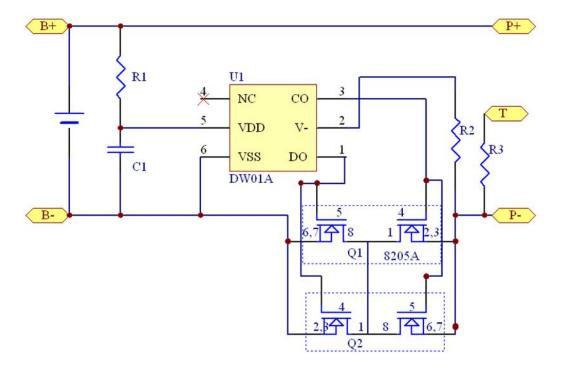
File.No: E-SPE-0901-01

Ver: 01 Page: 8/10

Date: 2018-06-15

# **Product Specifications**

### 9.3 Application Circuit



#### DATA POWER TECHNOLOGY LIMITED

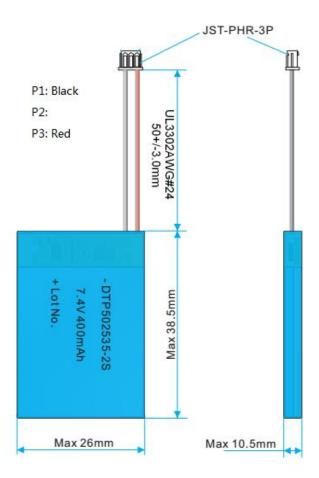
# **Product Specifications**

File.No: E-SPE-0901-01

Ver: 01 Page: 9/10

Date: 2018-06-15

#### 9.4 External Dimension Drawing



#### 10. Guarantee Period of Quality

Guarantee period of quality is 12 months after sold.

#### 11. Matters needing attention

Strictly observes the following needing attention. Data Power will not be responsible for any accident occurred by handling outside of the precautions in this specification.

#### ! Danger

- Strictly prohibits heat or throw cell into fire.
- Strictly prohibits throw and wet cell in liquid such as water, gasoline or drink etc.
- Strictly prohibits use leave cell close to fire or inside of a car where temperature may be above 60 °C. Also do not charge / discharge in such conditions.
- Strictly prohibits put batteries in your pockets or a bag together with metal objects such as necklaces. Hairpins, coins, or screws. Do not store or transportation batteries with such objects.
- Strictly prohibits short circuit the (+) and (-) terminals with other metals.
- Do not place Cell in a device with the (+) and (-) in the wrong way around.
- Strictly prohibits pierce Cell with a sharp object such as a needle.
- Strictly prohibits disassemble or modify the cell.

#### DATA POWER TECHNOLOGY LIMITED

File.No:E-SPE-0901-01

Ver: 01

Page: 10/10

Date: 2018-06-15

### **Product Specifications**

- Strictly prohibits welding a cell directly.
- Do not use a Cell with serious scar or deformation.
- Thoroughly read the user's manual before use, inaccurate handling of lithium ion rechargeable cell may cause leakage, heat, smoke, an explosion, or fire, capacity decreasing.

#### ! Warning

- Strictly prohibits put cell into a microware oven, dryer, or high-pressure container.
- Strictly prohibits use cell with dry cells and other primary batteries, or new and old battery or batteries of a different package, type, or brand.
- Stop charging the Cell if charging is not completed within the specified time.
- Stop using the Cell if abnormal heat, odor, discoloration, deformation or abnormal condition is detected during use, charge, or storage.
- Keep away from fire immediately when leakage or foul odor is detected.
- If liquid leaks onto your skin or clothes, wash well with fresh water immediately.
- If liquid leaking from the Cell gets into your eyes, do not rub your eyes. Wash them well with clean edible oil and go to see a doctor immediately.

#### ! Caution

- Before using the Cell, be sure to read the user's manual and cautions on handling thoroughly.
- Charging with specific charger—according to product specification. Charge with CC/CV method. Strictly prohibits revered charging. Connect cell reverse will not charge the cell. At the same time, it will reduce the charge-discharge characteristics and safety characteristics, this will lead to product heat and leakage.
- Store batteries out of reach of children so that they are not accidentally swallowed.
- If younger children use the Cell, their guardians should explain the proper handling.
- Before using the Cell, be sure to read the user's manual and cautions on handling thoroughly.
- Batteries have life cycles. If the time that the Cell powers equipment becomes much shorter than usual, the Cell life is at an end. Replace the Cell with a new same one.
- When not using Cell for an extended period, remove it from the equipment and store in a place with low humidity and low temperature.
- While the Cell pack is charged, used and stored, keep it away from objects or materials with static electric charges
- If the terminals of the Cell become dirty, wipe with a dry clothe before using the Cell.
- Storage the cells in storage temperature range as the specifications, After full discharged, we suggest that charging to 3.9~4.0V with no using for a long time.
- Do not exceed these ranges of the following temperature ranges.

Charge temperature range :  $0 \,^{\circ}\text{C}$  to  $45 \,^{\circ}\text{C}$  ; Discharge temperature range :  $-20 \,^{\circ}\text{C}$  to  $60 \,^{\circ}\text{C}$  .(When using equipment)

#### 12. Statement

If our specifications material, product process or product control system has changed, the information will be transmitted to consumer by way of written with quality and reliability data.